

Int Poster J Dent Oral Med 2012, Vol 14 No 1, Poster 587

# Light activated antimicrobial agents

International Poster Journal

# Photodynamic Therapy: Light Activated Antimicrobial Agents

Language: English

### Authors:

Post graduate student Dr Saurabh Lall, Reader Dr Srinivas Sulugodu Ramachandra, Prof. Dr. Jithendra K. D., HOD Kanti Devi Dental College and Hospital, Department of Periodontics, Uttar Pradesh, India

### Date/Event/Venue:

October 27th-30th, 2010 35th National Conference of Indian Society of Periodontology. Periomanthan-2010 Dayanand Sagar Dental College and Hospital, Bangalore, India

## Introduction

Photodynamic therapy (PDT) can be defined as eradication of target cells by reactive oxygen species produced by means of a photosensitizing compound and light of an appropriate wavelength.

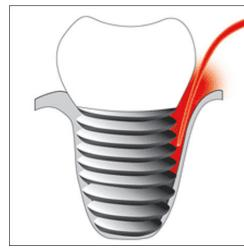
**IPI** 

### History of PDT:

Raab in 1900 introduced the concept of photodynamic therapy In 1982, John Toth published first scientific paper on photodynamic therapy. In 1986, T Dougherty formed the "International Photodynamic Association".

### Applications

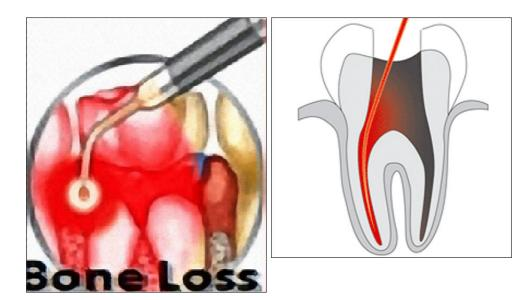
In dentistry photodynamic therapy has various applications: it can be used in the treatment of periodontitis, peri-implantitis, to sterilize root canals during endodontic therapy.



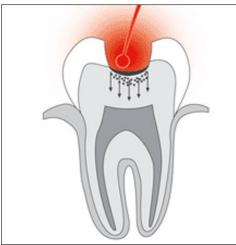


Applications of PDT: Implants

Applications of PDT: Periodontal Pockets



Applications of PDT: Bone Loss



Applications of PDT: Caries

### Photosensitisers

PDT uses several photoactive components. An ideal photosensitizer should be non-toxic and activated upon illumination.

Applications of PDT: Root Canal Therapy

Various drugs are used as photoactive components:

- 1. Phenothiazine dyes: methylene blue, toludine blue O and acridine orange
- 2. Phthalocyanines aluminum disulphonated phthalocyanine and cationic Zn(II)-phthalocyanine.
- 3. Chlorines: chlorine e6, stannous (IV) chlorine e6, chlorine e6-2.5 N-methyl-d-glucamine (BLC1010), polylysine and polyethyleneimine conjugates of chlorine e6.
- 4. Porphyrines: haematoporphyrin HCl, photofrin and 5-aminolevulinic acid (ALA), benzoporphyrin derivative (BPD).
- 5. Xanthenes: erythrosine.



Photosensitisers used in PDT

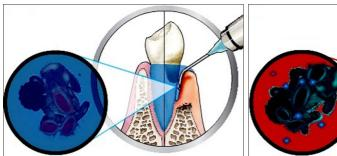
PDT Handpiece



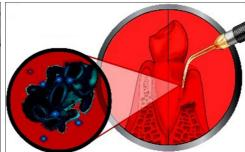
PDT Device

# Sequence of events in photodynamic therapy for treatment of periodontal disease

Step 1: A photosensitive drug is delivered into the periodontal pocket. Step 2: Target area or the periodontal pocket is exposed to light usually laser light.



Procedure: Step 1 of PDT



Procedure: Step 2 of PDT

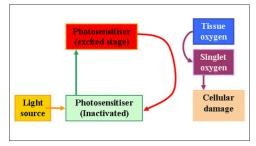
## Mechanism of action of PDT or Principle of PDT

Photosensitizer (PS) upon irradiation with light at appropriate wavelength undergoes transition into singlet and triplet state. It reacts with endogenous oxygen to form reactive species and highly reactive species causing cell death.

### Advantages:

- 1. PDT is non-invasive local therapy,
- 2. PDT offers thorough irrigation and elimination of pathogens in inaccessible areas of periodontal pocket within short span of time, thus beneficial to both operator and the patient.
- 3. The risk of bacteraemia after periodontal debridement can be minimized.
- 4. There is no need to prescribe antibiotics, therefore the possibility of side effects is avoided.

5. There is no need to anaesthetize the area and destruction of bacteria is achieved in a very short period (<,60 seconds).



Principle of PDT

### **Conclusion:**

PDT application has an adjunctive benefit besides mechanical treatment at sites with difficult access. Necessity for flap operations may be reduced, patient comfort may increase and treatment time would decrease.

## Literature

- 1. Malik R, Manocha A, Suresh DK. Photodynamic therapy--a strategic review. Indian J Dent Res. 2010;21(2):285-91.
- 2. Raghavendra M, Koregol A, Bhola S. Photodynamic therapy: a targeted therapy in periodontics. Aust Dent J. 2009;54 Suppl 1:S102-9.
- 3. Fontana et al. The antibacterial effect of photodynamic therapy in dental plaque-derived biofilms. J Periodontal Res. 2009;44(6):751-9.

### Abbreviations

PDT: Photodynamic therapy

- ALA: aminolevulinic acid
- BPD: Benzoporphyrin derivative
- PS: Photosensitizer

This Poster was submitted by Dr Saurabh Lall.

### Correspondence address:

Dr Saurabh Lall Kanti Devi Dental College and Hospital, Department of Periodontics Delhi-Agra National Highway # 2 Uttar Pradesh India

```
Poster Faksimile:
```

