

Int Poster J Dent Oral Med 2005, Vol 7 No 04, Poster 288

Holistic concept of the stomatognathic system

Language: English

Authors:

Doc.Dr hab.n.med. Halina Panek, Department of Prosthodontics, Faculty of Dentistry, Wroclaw Medical University, Wroclaw, Poland

Date/Event/Venue:

22-24 April 2004 48 Conges GIRSO (Groupment Internationale pour la Recherche Scientifique en Stomatologie et Odontologie), Wroclaw, Poland.

Introduction

Introduction The earliest concepts of the stomatognathic system derived from studies performed by Hanau, Trappozzano and Levin, were concentrated on relationship between occlusion and temporo-mandibular joints. The later concepts, described by Held (Fig.1), Wigdorowicz-Makowerowa et al. (Fig. 2), Majewski, Fuhr and Solberg as well as by Troest, stressed the importance of additional elements, such as periodontium, neuro-muscular system and CNS. In holistic concept of stomatognathic system proposed by Panek an environment is included.

Objectives

Presentation of own concept

In proposed concept the stomatognathic system is presented as a pyramid with four apexes imaging CNS and three "joints" (TMJ, periodontium joint, occlusal joint), and the edges imaging the neuro-muscular system (Fig.3). The pyramid simply reveals that harmony in the stomatognathic system is dependent on interaction of particular elements of the system. The pyramid is placed inside a sphere imaging a human body, that means the dependence of stomatognathic system on general state of health. Moreover, the sphere representing the human body is placed inside the greater sphere imaging an environment. The environment may disturb the stomatognatic system directly or indirectly or even may effect the human genom by influencing the growth process and structure of stomatognathic system in a period of organopoesis.

In such holistic presentation the stomatognathic system may be considered as a morphological-functional unit involved in dynamic transformation continued during the whole period of life. In such circumstances a "norm" of stomatognathic system in young persons with uncompleted growth may be different from that in older subjects, where it may be additionally influenced by various processes connected with ageing and "wearing" the particular elements of the system.

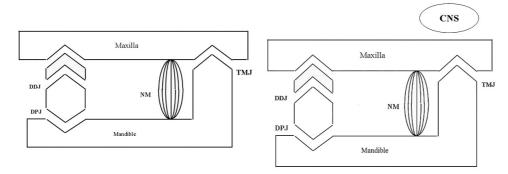


Fig.1: Stomatognathic system by Held (1963)

Fig.2: Stomatognathic system by Wigdorowicz-Makowerowa et al. (1970)

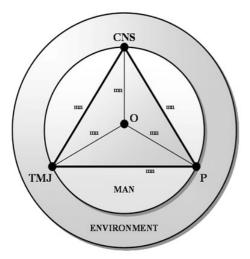


Fig.3: Stomatognathic system by Panek

Literature

- 1. Hanau RL: Articulation defined, analysed and formulated. JADA, 1926,1694-1709.
- 2. Trapozzano VR.: Laws of articulation. J Prosth Dent, 1963, 13, 1, 34-38.
- 3. Levin B: A reevaluation of Hanau's laws of articulation and Hanau Quint. J Prost Dent, 1978, 39,3, 254-258.
- Held A.J: Physiologie und Physiopathologie des Kausapparates als nein dreigliedriges System betrachtet. Osterr Z Stomat, 1963, 65, 7, 242-253.
- 5. Wigdorowicz-Makowerowa N, Dadun-Sek A, Maslanka T, Panek H: Zaburzenia czynnościowe narządu żucia, PZWL Warszawa 1983.
- 6. Majewski S: Układ stomatognatyczny współzalezności morfologiczno-czynnościowe. Prot. Stom, 1996, 46, 267-273.
- 7. Rugh JR, Solberg WK: Psychological implications in temporomandibular pain and dysfunction, in: Zarb GH, Carlsson GE:
- Temporomandibular joint function and dysfunction. Munksgaard, Kopenhagen, 1979.
- 8. Koeck B, Troest T: Funtionsstorungen des Kauorgans. Edit. B. Koeck, Urban & Schwarzenberg, Munchen-Wien-Hamburg 1995.
- 9. Panek H: Historical overview of concepts of the stomatognathic system. Prot Stom, 2002, LII, 3, 129-133.
- Panek H: Badania nad zależnościami czynnościowo-morfologicznymi narządu żucia ze szczególnym uwzględnieniem modeli funkcjonalnych zgryzu (Studies on functional-morphological relationships in the stomatognathic system with special regard to functional models of occlusion) (Rozprawa habilitacyjna). AM Wrocław 2002.

Abbreviations

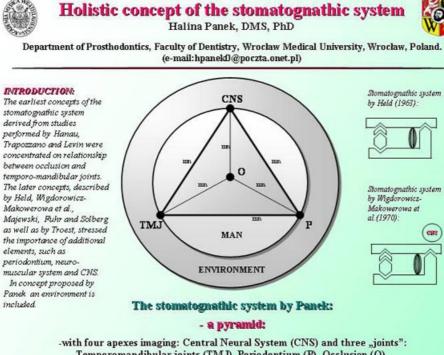
- CNS Central Nervous System
- DDJ Dens-dens joint
- DPJ Dens-periodontium joint
- TMJ Temporomandibular joint
- NM Neuro-muscular system
- O Occlusion
- P Periodontium
- mn neuromuscular system

This Poster was submitted by Doc.Dr hab.n.med. Halina Panek.

Correspondence address:

Doc.Dr hab.n.med. Halina Panek Department of Prosthodontics, Faculty of Dentistry Wroclaw Medical University 50-425 Wroclaw ul. Krakowska 26 Poland

Poster Faksimile:



Temporomandibular joints (TMJ), Periodontium (P), Occlusion (O), - and the edges imaging the neuro-muscular system (mn),

- a part of human body:

-General state of health effects the health of stomatognathic system (through neurologic, vascular or lymphatic system),

- dependent on external environment of man:

- directly

-(eg. mechanical or thermal trauma etc.)

- indirectly

(eg. stress generated by interpersonal contacts or threatens existing in nature).

In such holistic presentation the stomatognathic system may be considered as a morphological-functional unit involved in dynamic transformation continued during the whole period of life

Thus, a "norm" of the stomatognathic system in young persons with uncompleted growth may be different from that in older subjects, where it may be additionally influenced by various processes connected with ageing or "wearing" the particular elements of the system

References
1. Hauan R: Articulation defined, analysed and formulated. JADA, 1926, 1674-1709. 2.Trapozzano VR: Laws of articulation. J Prooth Dent, 1963, 13, 1, 3438. 3. Levin B: A new-ahation of Hanau's laws of articulation and Hanau Quint. J Phost Dent, 1978, 39,3, 254-258. 4. Held A J: Physiologie und
Physiopathologie des Kausapparates als nein dreighiedriges System betrachtet. Oxter Z Stornat, 1963, 63, 7, 242-253. 5. Wigdozowicz-Makowesowa N,
Dahm-Sek A, Mashaka T, Panek H: Zaburamia czymno-foisowe narayfa incia. J ZPML Warszawa 1983, 66, Majewski S: Wolds domatographyzeng - wsp64
zależności monfologiczno-czynnościowe. Prot Storn, 1996, 46, 267-273. 7. Rugh JR, Solberg WK: Psychological implications in temporo-mandbular pain
and dysfunction. in: Zab: GH, Carlson GE: Temporomandbular joint function and dysfunction. Marksgaard, Kopenhagen, 1979. 8. Koeck, B, Troest T: in:
Funtionstorungen des Kausograss. Edit. B. Koeck, Urban & Schwarzemberg, Munchen-Wien-Hamburg 1995. 9. Panek H: Historical overview of concepts of
the stomatognathic system. Prot Storn, 2002, LII, 3, 129-133.