

INTRODUCTION

Yemen is a country on the Arabian Peninsula in Southwest Asia and is part of the Middle East. However, no available data on the prevalence, distribution and severity of malocclusion or the orthodontic treatment need of the population representative of the whole of Yemen is available. The lack of data on the distribution, prevalence and severity of malocclusion in Yemen likely affects the effective planning for the orthodontic services, which is needed to address the ever-increasing demand for orthodontic treatment. Therefore, the aim of this study was to evaluate the prevalence and severity of selected malocclusion traits incorporated in the DAI index and orthodontic treatment need in a representative sample of 12year-old Yemeni schoolchildren using the Dental Aesthetic Index (DAI).

SUBJECTS and METHODS

Sample size: 3003 (1501 Female, 1502 Male) Sample age: 12 years old

Intraoral examination for occlusal status using the DAI was performed.

Scores for each component were multiplied by a previously reported weight and a constant was added to obtain a final DAI score for each child





ORTHODONTIC TREATMENT NEED OF YEMENI CHILDREN ASSESSED WITH DENTAL AESTHETIC INDEX

Dr. Nabil Muhsen Al-Zubair*




Table 1: DAI components

DAI Component	Rounded weight
Number of missing visible teeth	6
Crowding in incisal segment	1
Spacing in incisal segment	1
Midline diastema	3
Largest anterior maxillary irregularit	1
Largest anterior mandibular irregularity	1
Anterior maxillary overjet	2
Anterior mandibular overjet	4
Vertical anterior openbite	4
Anteroposterior molar relationship	3
Constant	13



RESULTS

Figure 1. Distribution of the DAI scores in the study sample **Table 2**: Malocclusion traits evaluated using the DAI

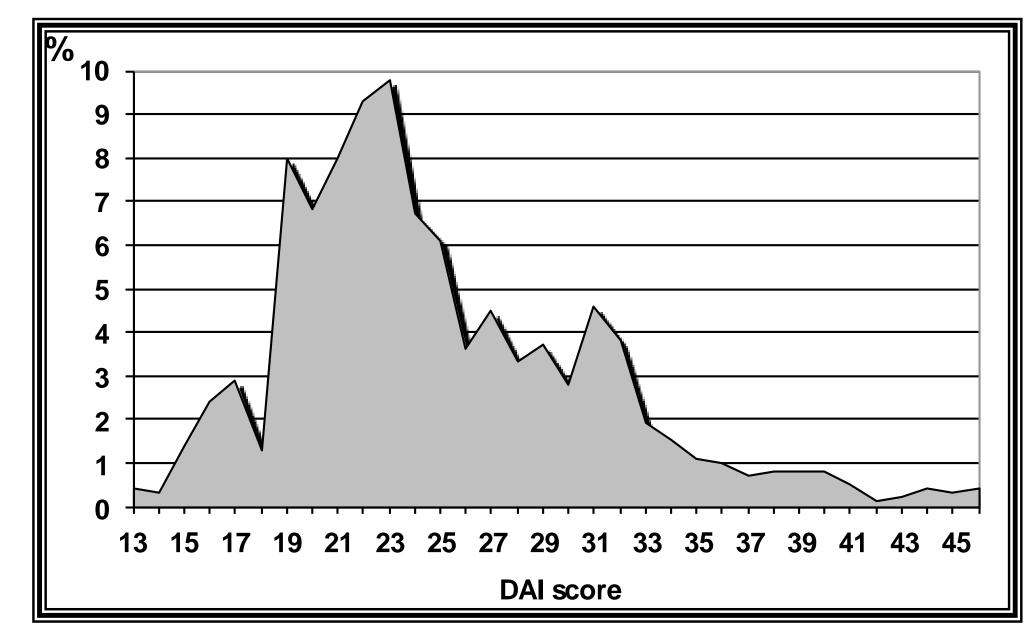
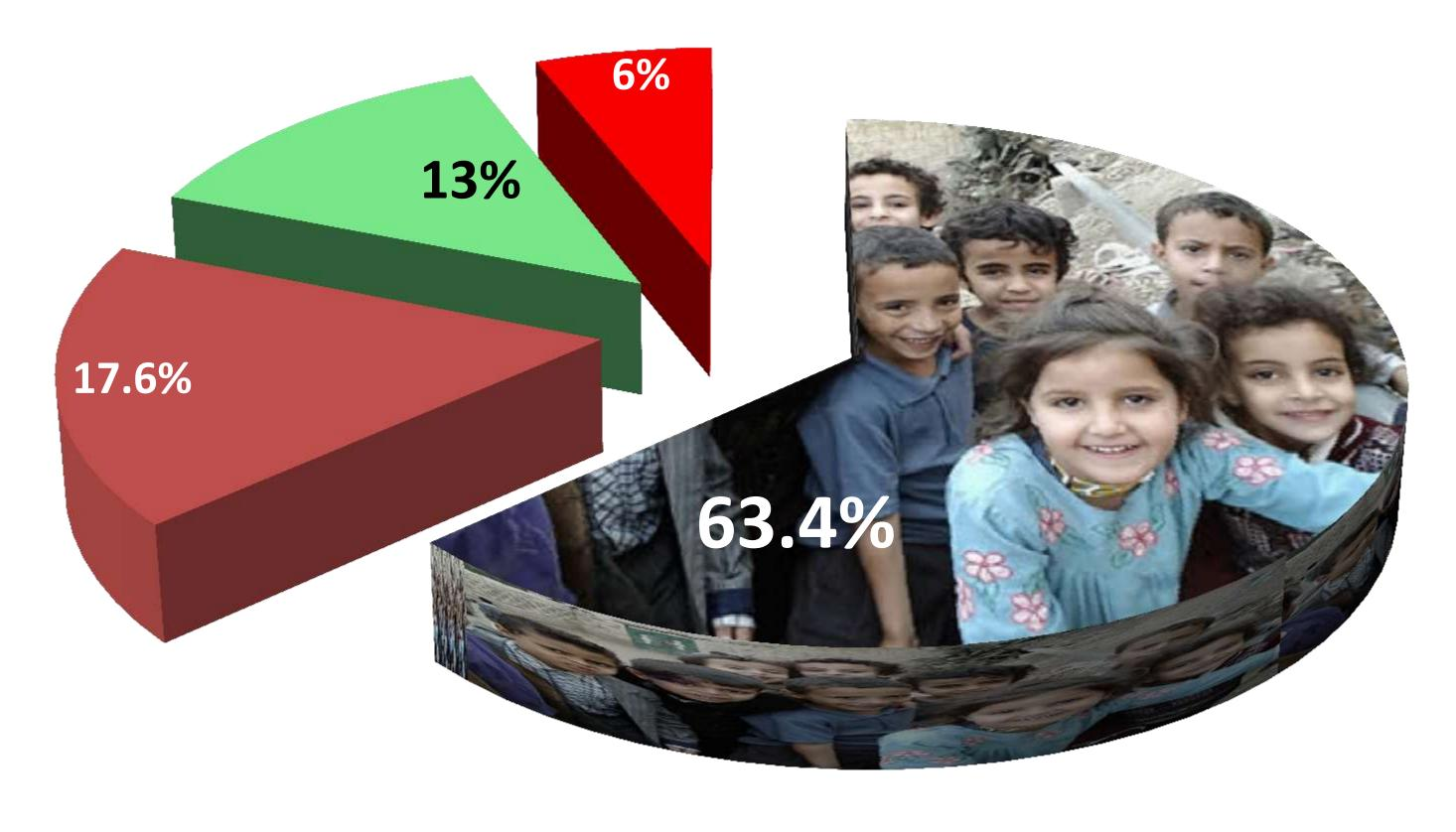


Figure 2. Orthodontic treatment need



No treatment need or slight need

Treatment highly desirable

CONCLUSIONS

Malocclusion as assessed by DAI was characterized by a relatively high frequency of missing teeth, dental crowding, as well as a relatively high frequency of anterior mandibular overjet (Class III malocclusions). According to the findings of this study:

> Almost one in five of the evaluated Yemeni school children had a DAI score above or equal to 31 points, suggesting highly desirable or mandatory orthodontic treatment need.

REFERENCES

1. Al-Huwaizi AF. Occlusal features, perception of occlusion, orthodontic treatment need and demand among 13-year-old Iraqi school children. Doctorate Thesis. Iraq: College of Dentistry, University of Baghdad; 2002. 2. Borzabadi-Farahani A. A review of the oral health-related evidence that supports the orthodontic treatment need indices. Prog Orthod 2012;13:314-25.



DAI Component		n	%
Missing teeth	>1	238	7.9
Crowding (incisal segments)	0	2060	68.6
Maxillary overjet (mm)	1	616	20.5
	2	327	10.9
	0	345	11.5
	1-3	1652	55.0
	>3	1006	33.5
Mandibular overjet (mm)	>0	321	10.7
Open bite (mm)	>0	249	8.3
Molar relationship	normal	2084	69.4
	one half cusp	595	19.8
	one full cusp	324	10.8

Treatment elective

Treatment mandatory