

Int Poster J Dent Oral Med 2003, Vol 5 No 04, Poster 203

International Poster Journal

Clinical Monitoring with Resonance Frequancy Analysis (RFA) of Astra Implants

IP

A Clinical Study

Language: English

Authors:

Argiris Samiotis, Department of Oral and Maxillofacial Surgery, University of Heidelberg, Germany Mona Batniji, Department of Prosthetic University of Heidelberg, Germany Luis Gallardo-Lopez, Oral Clinic of the Catholic University Honduras, Chairman Prof. Dr. Alvarenga Dr. Helmut G. Steveling, Department of Oral and Maxillofacial Surgery University of Heidelberg, Germany

Date/Event/Venue:

September 12-14th, 2002 11th EAO Annual Scientific Congress Brussels, Belgium

Introduction

A quantitative diagnostical technique capable of assessing implant stability, bone formation and the clinical performance of all implants is supposed to optimise the results and make them more predictable.

Objectives

This study is set up to investigate the healing process of Astra Tech Implants in order to standardise the healing period with available data.


Material and Methods

20 patients thereof 11 females and 9 males with an average age of 50,5 years were provided with 47 self-tapping Astra Tech Implants. We placed 24 Astra Tech ST Implants with diameter of 4,5 to 5,0 mm and 23 Astra Tech Universal Implants with diameter of 3,5 to 4,0 mm, all 9 to 15 mm in length according to the two-stage surgical protocol of Astra Tech Dental Implant System. 24 fixtures were placed in the mandible and 23 maxilla (Table 1).

	9,0 mm	11,0 mm	13,0 mm	15,0 mm	
Ø 3,5 mm	2	5	11	2	20
Ø 4,0 mm			4		4
Ø 4,5 mm		5	14	1	20
Ø 5,0 mm	1	1	1		3
					47

Tab. 1

After implant placement the primary stability was determined by the Resonance frequency analysis (RFA) according to Meredith et al (1996). Insertion followed under local anesthesia with Ultracain DS and the manufacturer's instructions, with a healing period of 90 days for the mandible as well as the maxilla. After reentry the secondary stability was determined by resonance frequency analysis. All fixtures were immediatelly provided with a fixed prosthetic supply. The Resonance frequency analysis makes use of a small L-shaped autoclavable transducer attached by a screw to the Astra Tech Implants perpendicular to the alveolar ridge. Oscillations are produced from the piezo-elements inside the transducer which is connected by wire through the transducer plag-memory to the Osstell-instrument (Integration Diagnostics Ltd, Sävedalen, Sweden). The beam of the transducer is excited over a range of frequencies (from 5 to 15 kHz) and the resonance frequency of the beam is measured and automatically translated into an index called: Implant Stability Quotient. The ISQ runs from 1 to 100. The relationship between the ISQ-value and the resonance frequency value is close to linear.



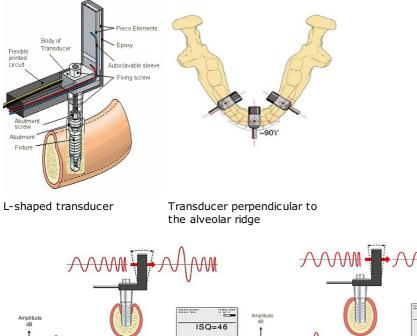
Astra Tech Implants

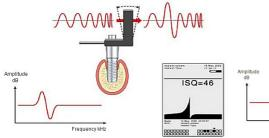
The Osstell-Instrument

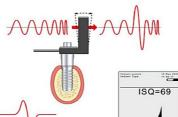
Results

All implants showed a high initial primary stability (Ø ISQ 67,35). The fixtures placed in the mandible reached a higher primary stability (Ø ISQ 69,46) than fixtures in the maxilla (Ø ISQ 65,25). After 90 days the Astra Tech Implants showed an increase in stability of 2,64 units (Ø ISQ 69,99). Hereby the 24 mandibular fixtures showed a significantly higher increase in stability by 3,60 units (IØ SQvalue 73,06) than the 23 implants in the maxilla with 1,83 units (Ø ISQ-value 67,08). During the healing period of 90 days as well as in fuction no implant failed up to now.

Resonance frequency analysis (RFA)







88888888 8888888

The beam of the transducer is excited over a range of frequencies...

... the resonance frequency of the beam is measured and translated into an ISQvalue.

Clinical examples





RFA after implant placement



Conical abutment connection

Seven days after reentry



RFA after reentry

Discussion and Conclusions

The functional loading of Astra Tech Implants in bone sites without any additional augmentations after 90 days is a predictable and successful treatment of the mandible as well as of the maxilla. It is a safe surgical procedure for Astra Tech ST-Implants as well as for Astra Tech Uni-Implants. In a subsequent study we are realizing at the moment a reduced healing period of 56 days with Astra Tech Implants with ISQ-values of more than 65,00. In the case of increased stability after 56 days of healing the implant will be provided immediately with the prosthetic supply. With ISQ-values of less than 65,00 the healing abutment will be left in its place for further 56 days in the sense of a progressive loading.

Abbreviations

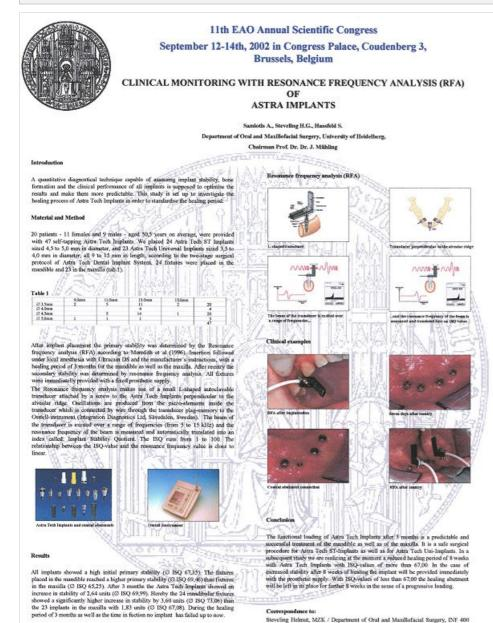
RFA = Resonance Frequency Analysis ISQ = Implant Stability Quotient

This Poster was submitted by Argiris Samiotis.

Correspondence address:

Argiris Samiotis Mund-, Zahn- und Kieferklinik der Universität Heidelberg MKG-Ambulanz Kopfklinik Im Neuenheimer Feld 400 69120 Heidelberg Germany

Poster Faksimile:



Correspondence to: Stoveling Helmut, MZK / Department of Oral and Maxillofacial Surgery, INF 400 Kopfklinik, 69120 Heidelberg, E-mail: helmut_stoveling@med.uni-heidelberg.de