



Int Poster J Dent Oral Med 2004, Vol 6 No 02, Poster 228

# A CD-14 Polymorphism and Periodontitis in a South-German Population

Language: English

## **Authors:**

Priv.-Doz. Dr. med. dent. Christof Dörfer, Dr. med. dent. Holger Meiser, Poliklinik für Zahnerhaltungskunde, Dr. med. Christoph Lichy, Priv.-Doz. Dr. med. Armin J. Grau, Neurologische Klinik, Universität Heidelberg

# Date/Event/Venue:

September, 25-28th, 2002 Jahrestagung der CED Cardiff/Wales

# Objectives

The monocyte lipopolysaccharide receptor (LPS) CD14 plays an important role in the inflammatory response by mediating activation of macrophages, which results in the release of several inflammatory cytokines, including TNF-alpha and interleukin 1 and 6. Recently a polymorphism of the CD14 gene,  $C(-260) \rightarrow T$ , was detected to be associated with several chronic inflammatory diseases.

## **Material und Methods**

Subjects and Methods

151 consecutive patients with acute ischemic stroke (T) and 149 representative population controls (C) from a case control study were screened for the presence of the  $C(-260) \rightarrow T$  polymorphism by restriction length analysis.

Subjects were clinically and radiographically examined for the presence of periodontitis (panoramic radiographs, number of teeth, caries, restorations, GI, PI, probing pocket depths, clinical attachment levels, furcation defects).

All individuals were interviewed by trained interviewers using a standardized questionnaire that focused on previous diseases, vascular and periodontal risk factors, including smoking, drinking habits and nutrition, social history, previous and present medication, and a detailed assessment of dental care.

# Statistical Analysis

Data were included for all subjects who completed the study. The univariate analysis compared the amount of clinical attachment loss between TT-genotype and either CT- or CC-genotypes. The multivariate analysis calculated the Odds ratios of the TT-genotype for the presence of periodontitis according to the definition of Beck (1996). The statistical unit was the single subject. The significance level was set at p = 0.05 by the means of a multivariate logistic regression analysis including the parameters "age", "number of teeth", "diabetes mellitus", "smoking" and "socio-economic status". All analysis were done for the whole group and separate for male subjects under the age of 60 years.

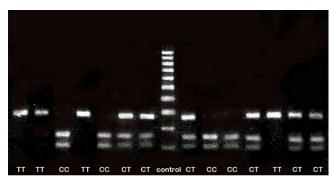


Fig. 1 Example for the agarosis gel electrophoresis. Every column re-presents one subject.

# Results

Descriptive data are shown in Table 1.

Subjects genotype teeth lost PI PPD CAL bone loss CT or CC  $10.3 \pm 9.2$   $1.53 \pm 0.52$   $3.11 \pm 0.67$   $3.88 \pm 1.09$   $3.31 \pm 1.65$ 

```
all
            TT
                       10.4 \pm 9.4 \ 1.67 \pm 0.51 \ 3.09 \pm 0.67 \ 4.02 \pm 1.41 \ 3.38 \pm 1.72
                       n.s.
                                    n.s.
                                                 n.s.
                                                                n.s.
                                                                             n.s.
            CT or CC 9.9 \pm 9.9 1.58 \pm 0.53 3.12 \pm 0.71 3.93 \pm 1.10 3.43 \pm 1.77
                       11.2 \pm 9.7 \ 1.76 \pm 0.51 \ 3.25 \pm 0.70 \ 4.33 \pm 1.40 \ 3.82 \pm 1.86
            TT
male
                                   n.s.
                                                 n.s.
                                                                n.s.
                                                                             n.s.
                       n.s.
            CT or CC 7.3 \pm 7.6 1.39 \pm 0.46 3.00 \pm 0.63 3.63 \pm 0.99 3.03 \pm 1.46
                       7.9 \pm 9.3 1.55 \pm 0.50 2.98 \pm 0.63 3.63 \pm 1.16 2.99 \pm 1.56
≤ 60
                       n.s.
                                    n.s.
                                                 n.s.
                                                               n.s.
                                                                             n.s.
            CT or CC 7.3 \pm 8.1 1.43 \pm 0.49 3.06 \pm 0.69 3.69 \pm 0.99 3.13 \pm 1.55
male ≤ 60 TT
                       8.2 \pm 9.5 1.62 \pm 0.53 3.12 \pm 0.67 3.91 \pm 1.25 3.29 \pm 1.73
            р
                       n.s.
                                   n.s.
                                                 n.s.
                                                               n.s.
```

Tab. 1 Descriptive statistics (mean value  $\pm$  standard deviation).

By the means of a multiple logistic regression analysis in male subjects the presence of the  $C(-260) \rightarrow T$  genotype of the CD14 gene resulted in a 3.39-fold higher risk of periodontitis (95%-CI: 1.02 - 11.23).

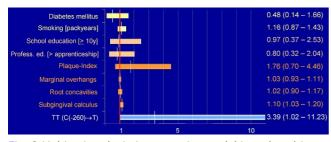


Fig. 2 Multivariate logistic regression model in male subjects on the association between periodontitis and the C(- 260) $\rightarrow$ T genotype of the CD14 gene including systemic, socio-demographic and local risk factors for periodontitis. Odds ratios and 95%-confidence intervals are listed.

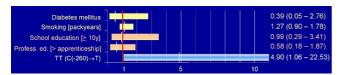


Fig. 3 Reduced multivariate logistic regression model in male subjects  $\leq$  60 years of age.

# **Discussion and Conclusions**

Although the Odds ratios are statistically significant and independent from all known or suspected risk factors for periodontitis these results have to be confirmed by larger studies.

This poster was submitted by Priv.-Doz. Dr. med. dent. Christof Dörfer.

# Korrespondenz-Adresse:

*Priv.-Doz. Dr. med. dent. Christof Dörfer* Poliklinik für Zahnerhaltungskunde Im Neuenheimer Feld 400 69120 Heidelberg Germany

# 509



# A CD-14 Polymorphism and Periodontitis in a South-German Population

MEISER H\*, LICHY C, GRAU AJ, DÖRFER CE
Clinic for Conservative Dentistry, School of Dental Medicine, and Clinic for Neurology, University of Heidelberg, Germany









Fig. 2 Multivariate logistic regression model in genotype of the CD14 gene including systemic 95%-confidence intervals are listed.



Phrv-Doz. Dr. Christof Dorler Polikinsk für Zehnenhaltungskunde Im Nouenheimer Feld abb Deltrol Heidelburg Phone: +49 6221 56 6005 FAX: +49 6221 56 3738