

Int Poster J Dent Oral Med 2012, Vol 14 No 2, Poster 595

International Poster Journal

Retention characteristics of semi-precise bar attachments in implant dentistry

IPI

Language: English

Authors:

Dr. Sonia Mansour, Kristin Schlenz, Dipl.-Ing. Christin Arnold, Prof. Dr. Jürgen M. Setz, PD Dr. Arne F. Boeckler, Martin-Luther-University Halle-Wittenberg, Department of Prosthodontics, Halle (Saale), Germany

Date/Event/Venue:

March 16-19, 2011 89th General Session & Exhibition of the IADR San Diego, USA

Introduction

Bar attachments have been established in implant dentistry. Only bar attachments realize primary splinting of the implants. For different bar designs various patterns with different crass sections are usable. [1] Contrary to prefabricated or individual fabricated matrices from metal or electroplated gold, semi-precise resin friction inserts are economical and easily replaceable. [2, 3, 4] (Fig. 1). These inserts determine the retention of the prosthesis and are embedded by metal friction patterns (matrices). Manufacturers offer various and colour-coded inserts with different retention forces often specified only as 'smooth', 'normal' and 'strong'. (Tab. 1) Clinical reproducibility of the retention forces of semi-precise bar inserts is not yet investigated.

Objectives

The aim of this in vitro study was to analyze and compare retention characteristics of different prefabricated resin inserts in implant dentistry.

Material and Methods

4 bar systems were tested for retention of the corresponding specific resin inserts. For each system a bar (10mm long) was casted (Heraenium P, Heraeus Kulzer, Hanau, D) using prefabricated acrylic components. Specimen were connected rigidly to a titanium abutment by laser and torqued to an implant (SP-RN, Straumann, Basel, CH). Matrices for the friction inserts were prefabricated (Cendres & Métaux) or casted from a prefabricated resin pattern which burns out without residues (Bredent). All inserts (polyacetal-copolymer resins) were tested as delivered by the respective manufacturers. For each bar system and the respective color-coded retention forces (n=3) 10 resin inserts were tested (n=12x10; Tab. 1) Retention forces of 3 systems were indicated by the manufacturers (4/6/8N). Dolder bar attachment quotes only 'light'/'middle'/'heavy'. In an universal-testing-machine (Zwick, Ulm, D) matrices were removed 10 times from the patrices (v=50mm/min, axial, salivary solution 22°C; Fig. 3). Force-deflection-graphs were made. If possible mean retention forces were compared to manufacturer's data and statistically analyzed (p < 0,05).



Fig. 1a-b: Snap bar attachment with friction-snap matrice vsp-fs 'yellow'



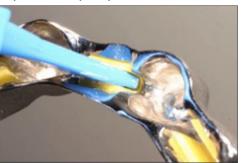


Fig. 1c-d: Snap bar attachment with friction-snap matrice vsp-fs 'yellow'



Fig. 1e-f: Snap bar attachment with friction-snap matrice vsp-fs 'yellow'



Fig. 1g-h: Snap bar attachment with friction-snap matrice vsp-fs 'yellow'

Product	Friction inserts	Color code	Retention force Manufacturer's data [N]	Manufacturer
Parallel bar attachment	Friction matrice vsp-f	green	4	Bredent, Senden, D
		yellow	6	
		red	8	
Snap bar attachment	Friction-snap matrice vsp_fs	green	4	Bredent, Senden, D
		yellow	6	
		red	8	
Resilient snap bar attachment	Joint snap-in matrice vsp-gs	green	4	Bredent, Senden, D
		yellow	6	
		red	8	
	Friction matrice	green	not reported	Cendres & Métaux, Biel/Bienne, CH
		yellow	not reported	
		red	not reported	

Tab. 1: Tested bar attachment systems

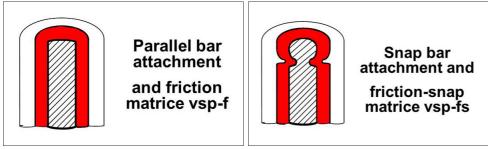


Fig. 2a-b: Construction principles of the tested bar systems

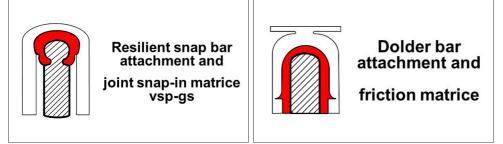


Fig. 2c-d: Construction principles of the tested bar systems



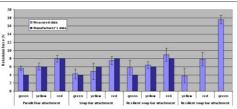


Fig. 3

Fig. 4

Results

Mean retention forces differed within the groups (Welch- und Brown-Forsythe Test, p < 0.05, Fig. 4). Differences were not significant for all groups. The graduation in different retention force levels given by the manufacturers could only be proven in one system. However, the system produced retention forces about 100% above the other three tested systems. Retention force information by the manufacturer was not provided. Lowest deviation from manufacturer's information was found in the red friction inserts of the parallel bar attachment (-0,9%). Highest deviation of 44% was shown by the green friction inserts of the resilient snap bar attachment.

In three groups the inserts with the declared lowest retention force (green) produced comparable higher retention forces. Owing to the influence on long term success and patients' satisfaction retention force is important for choosing the adequate insert. So, precise labeling by the respective manufacturers is clinically important. All tested inserts offered initially adequate retention forces. The forces of 11 of 12 inserts met the requirements for attachments (4-12N) postulated by Lehmann and Armin [5]. The resulted data are beneath the retention forces of alternative semi-precise single resin attachments (12N to 25N). [7] Reasons for deviation of measured data maybe be found in various insert resin materials, the retentive design and subsequent manipulation of the casted bars. Long term investigations to the retention properties of the tested systems are initiated.

Conclusion

Within some systems differences in retention forces between the color coded friction inserts were small. Retention forces of the inserts of most systems showed significant differences to the manufacturer's information. A purposeful application of some tested inserts according to their guaranteed retention force seems to be clinically doubtful and unpractical.

Literature

- 1. English CE. Bar patterns in implant prosthodontics. Implant Dent 1994;3:217-229
- 2. Chung KH, Chung CY, Cagna DR, Cronin RJ. Retention characteristics of attachment systems for implant overdentures. J Prosthodont 2004;13:221-226
- 3. Michelinakis G, Barclay CW, Smith PW. The influence of interimplant distance and attachment type on the retention characteristics of mandibular overdentures on 2 implants: initial retention values. Int J Prosthodont 2006;19:507-512
- 4. Svetlize CA, Bodereau EF. Comparative study of retentive anchor systems for overdentures. Quintessence Int 2004;35:443-448
- 5. Lehmann KM, Arnim F. Studies on the retention forces of snap-on attachments. Quintessence DentTechnol 1978:45-48
- 6. Stewart BL, Edwards RO. Retention and wear of precision-type attachments. J Prosthet Dent 1983;49:28-34
- 7. Boeckler AF, Arnold Ch, Rump D, Bierögel Ch, Setz JM. Retention characteristics of Locator attachments on angulated dental implants. J Dent Res (Spec Issue A) 2009;88:2923

This Poster was submitted by Dr. Sonia Mansour.

Correspondence address:

Dr. Sonia Mansour Martin-Luther-University Halle-Wittenberg Department of Prosthodontics Grosse Steinstrasse 19 06108 Halle (Saale) Germany

Poster Faksimile:

Martin-Luther-University Halle-Wittenberg Germany Centre for Dentistry and Oral Medicine Department of Prosthodontics Director: Prof. Dr. Jürgen M. Setz





Mansour S*, Schlenz K, Arnold C, Setz JM, Boeckler AF

Retention characteristics of semi-precise bar attachments in implant dentistry

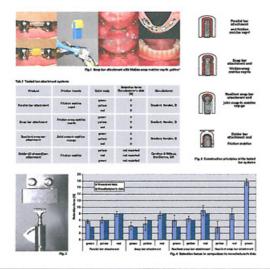
on & Exhibition of the IADR San Diego March 16 - 19 2011

Objectives

Bas attachments have been astabilished in insplant dentityb, Ook bas attachments mellas privary applicing of the insplants. For diffuent bas dasignar various patterns with different reass ascelons an asable. [1] Costructury to profinit-familia of institutions matchas from metel or attachapited gold, anninpersion mails fitted in least are asconnicial and asably replaceable, [2, 3, 4 (Fig 1). These instants determines the metersion of the prostrabiliss and are matched by market biologo patterns with different resetted freese chan specified early as 'ascend's' veneral' and therear resetted there invariant and producebility of the networks rest theory. (Tafk 1) Chickan approducebility of the networks rest as another and tensors rested to transmis in any submediated cash lacets in include

Material and Methods

4 bar systems were tasked for relation of the consequentity appearties rain isolates. For each system a bar (10mm Iong) was easied (blessnikum P, Honson Kalzer, Hannes, O) using printrivende anytic composates. La geninan were econsisted rigidly to a tasknin abottent by laser and tasyout to in inplant (FAHK) Staumann, Baski, CH, Matteria for the Middan Isanit were printeristed rains gatters withit barnes and that realizes (Endeduc), Al Ionatic (potentia and Middan) or casked from a printeristed rains gatters withit barnes and that realizes (Endeduc), Al Ionatic (potentia and middan) over tasked as delivered by the mand-barner for and the reyeaters instat aven isable (pri-12xiC), Tak 1) Ratectics forces of 2 systems was isabled by the mand-barne (IOEM). Doildo tar attachment quees and y SigNCr/midda/Takary, Is an universal tabletage-matching Cardon, Lunci, 1) maintea aven moved 18 these from the spateles (robinevinis, aulis, taiway aubioto 12X; Fg. 3). A Fore-dividence on risk.



If possible mean retartion forces were compared to manufacturer's dat and statistically enalyzed (p<0,05).

Results

#1077

Han networks force differed within the groups (Webb and Deronfrongth Tett, pr202, Fig. 4. (Differences were not adjustificant for all groups. The groduation in different networks prior by the mandretures could cardly be provide in one system. However, the system produced networks networks where the system by the instal of gatans. A transfer force alternation by the manarcheture was not growided. Levest dowlfalos from mannetentor's information (a set), finghest deviation of 4/5 was about by the gases fieldion lisests of the realited manual relationships and the system of the system of 4/5 was about the gases fieldion lisests of the realited manual relationships.

n three groups the inserts with the declared lowest retention force green) preduced comparable higher retention forces. Using to the influence on long term success and patients' setisfaction tention force is imported for chapable the advector insert. So.

procise labeling by the respective manufactures is clicically important. At tasses incases trained initially adjustment methods forwards in the forese of 15 of 12 insets met the repursements for attachments (6-130) possibilistic by Labelines and Articuit (2117) for analled data are beneath the retention forms of alternative sum iprovise adjust resh attachments (1318 to 230), (7) Reasons for deviation of measured data maybe be found in various lasert resis materials, the viciantive dealpe and asobaquent menipalation of the casted bars. Long term investigations to the retention programmer of the tasket optimes and the data.

Conclusion Withis some explaims differences is extension forces balances the other under forcine learners allowed significant differences of the insurin of avoid equitars allowed significant differences to the insuring and another particulation of perspective applications of avera landow fiscants exceeding in their guaranteed related to the amount to inculating decoluted and surpresentation.